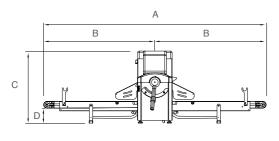
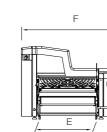
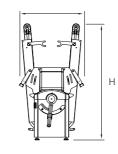


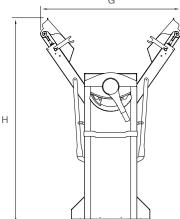
Easy 510 bench >

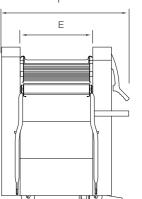


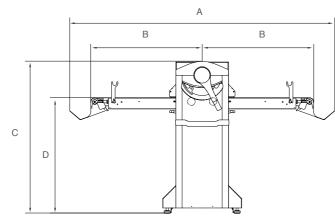




Easy 507 ∨







Technical data Easy	M.E.	EASY 507 BANCO	EASY 510 BANCO	EASY 507	EASY 510	
Dimensions belt ExB (measured from the roll's center)	mm	495x847	495x1000	495x850	495x1000	
Dimensions on work AxCxDxF	mm	1694x650x195x960	2000x650x195x960	2174x1156x880x965	2480x1156x880x965	
Dimensions at rest FxGxH	mm	960x590x890	960x590x1041	960x1500x1575	965x1723x1800	
Packaging dimensions	cm	115x80x145H		115x120x180	115x120x195	
Net weight machine	kg	120	120	186	200	
Weight machine + packaging	kg	155	162	240	249	
Rated power supply	kW	0,55	0,55	0,75	0,75	
Supply voltage	V	220 / 380 / 415 / 440 / 460 /480				
Frequency	Hz	50 -60				
Electrical phases		1/3	1/3	1/3	1/3	
Belt speed	cm/s	60 cm/s (star	60 cm/s (standard) - 12-60 cm/s con variatore energy saving			

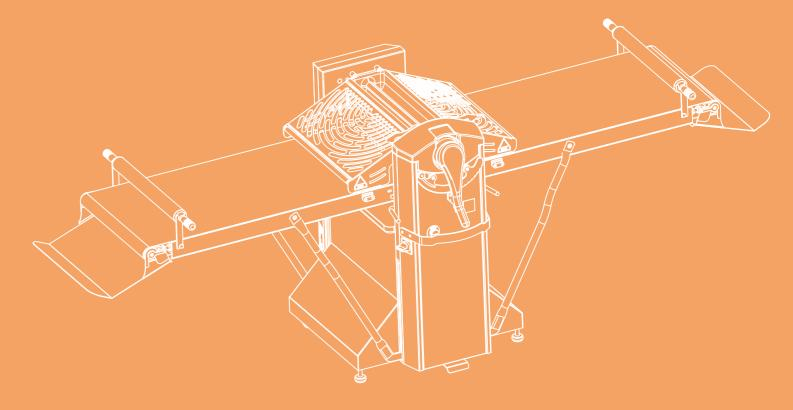
Technical data Easy	U.M.	EASY 610	EASY 612	EASY 614	EASY 616
Dimensions belt ExB (measured from the roll's center)	mm	595x1000	595x1200	595x1400	595x1600
Dimensions on work AxCxDxF	mm	2480x1156x880x1065	2880x1156x880x1065	3280x1156x880x1065	3680x1156x880x1065
Dimensions at rest FxGxH	mm	1065x1723x1800	1065x1911x1989	1065x2100x2178	1065x2290x2368
Packaging dimensions	cm	115x120x195	115x120x180	115x120x180	
Net weight machine	kg	205	210	215	226
Weight machine + packaging	kg	280	285	290	295
Rated power supply	kW	0,75			
Supply voltage	V	220 / 380 / 415 / 440 / 460 /480			
Frequency	Hz	50 -60			
Electrical phases		1/3	1/3	1/3	1/3
Belt speed	cm/s	60 cm/s (standard) - 12-60 cm/s with energy saving			

no Stamap reserves the right to make technical changes at any time and without notice.

Easy & Tablette

Sheets perfectly done

MADE IN ITALY



Tekno Stamap

Via Tretti Marotti, 4 36040 Grisignano di Zocco Vicenza _ Italy

T.: 0039 0444 - 414 735 F.: 0039 0444 414 719

www.teknostamap.eu info@teknostamap.com



Easy & **Tablette**

Manual sheeters

SHEETS PERFECTLY DONE

The EASY and TABLETTE dough sheeters have been specifically designed for small laboratories that need an easy, reliable, economic and quality product. The small overall dimensions and the possibility of always folding the machine at the end of each day of use allow you to increase flexibility in your laboratories without compromising on quality and precision in processing. Furthermore, with the new display, reading the cylinder opening quota will be simple and immediate even for the less experienced.

With TABLETTE, the ultra-compact dimensions allow the use also in the kitchens of restaurants and hotels, where this machine fits perfectly, managing to sheet the dough with professional quality and keeping the maximum overall dimensions under the meter.



Easy 500 - 600



Tablette

Ultra compact

Our "pocket" dough sheeter for small productions, ideal for restaurant and hotel kitchens that do not want to give up quality with little space.

Technical data	U.M.	Tablette	
Useful lamination space	mm	500	
Flour tray capacity	Kg	3	
Working dimensions AxBxC	mm	930x973x428	
Support base dimension DxE	mm	290x653	
Dimensions at rest	mm	362x973x428H	
Packaging dimensions	cm	115x80x100H	
Net weight machine	Kg	87	
Weight machine + packaging	Kg	105	
Rated electrical power	kW	0,37	
Supply Voltage	V	220 - 380	
Frequency	Hz	50 - 60	
Electrical phases		1/3	



Ideal for sheeting even reduced thicknesses of dough



BENCH MODEL

The bench model of the EASY range maintains all the qualities of the machine with base combined with a smaller footprint.





CUTTING DEVICE

Optional: Dispositivo di taglio a rulli disponibile per i modelli con lunghezza nastro di 1400mm e 1600mm.

